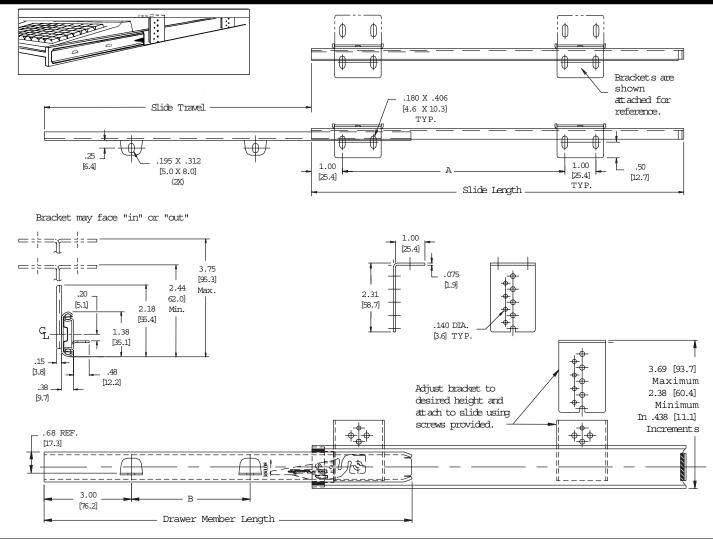


APPLICATIONS: Computer keyboards, typewriter and writing shelves, and pencil drawers. Anywhere an adjustable height shelf or shallow drawer is suspended over or under a work surface with shelf/drawer mounted on inner member tabs. This product is covered by U.S. (6,145,945) and various foreign patents issued and/or pending.

Variable Height Keyboard Slide Shelf Mounting Tabs 75 lb. [34 kg.] Capacity*



Finish	Bright electro-zinc (C) or black
	zinc* (CB) plating available

Length 12" to 28" [305mm to 711mm]

Travel 3/4 Extension

Load 75 lbs. [34 kg.] per pair*

Movement Steel ball bearings

Brackets Variable height, inboard/outboard

Mounting Mounting tabs

Features Detent in the open position, lever

disconnect, silenced in-stops

Hand Left hand shown, right hand opposite

* Minimum order quantities may apply

* Load rating based on an 18" slide on a 16" wide drawer cycled 50,000 times.

Part Num ber	S lide Length	Slide Travel	Drawer Member Length	A	В
2019-12	12.00	9.00	11.81	8.50	4.00
	[304.8]	[228.6]	[300.0]	[216.9]	[101.6]
2019-14	14.00	11.00	13.81	8.50	6.00
	[355.6]	[279.4]	[350.7]	[216.9]	[152.4]
2019-16	16.00	12.00	15.81	8.50	8.00
	[406.4]	[304.8]	[401.6]	[216.9]	[2032]
2019-18	18.00	13 50	17.81	8.50	9.00
	[457.2]	[342 9]	[452.4]	[216.9]	[2.86]
2019-20	20.00	15.00	19.81	8.50	10.50
	[508.0]	[381.0]	[503.2]	[216.9]	[266.7]
2019-22	22.00	1650	21 81	16.50	12.00
	[558.8]	[4191]	[554 .0]	[419.1]	[304.8]
2019-24	24.00	1750	23 81	16.50	13.00
	[609.6]	[4445]	[604 8]	[419.1]	[330.2]
2019 <i>-</i> 26	26.00	19.00	25 &1	16.50	14.00
	[660.4]	[482.6]	[655.6]	[419.1]	[355.6]
2019-28	28.00	20.00	27.81	16.50	15.00
	[711.2]	[508.0]	[706.4]	[419.1]	[381.0]

Installation Instructions 2

Drawer Member

- 1. Separate slide members by depressing the lever release.
- Mount shelf/drawer on the inner member tabs using #8 wood screws. See Figure 1.

Cabinet Member

- Attach brackets to slide at desired height (2-3/8" [60.4mm] minimum to 3-11/16" [93.7mm] maximum) and position (inboard/outboard) using self-tapping screws. Cabinet member to be mounted parallel to drawer sides.
- 2. Locate screw holes for mounting brackets on the underside of desk top (or equivalent mounting surface). See "A" on chart on front page for dimensions. Reference Figure 3.

NOTE: Mounting bracket adjusts vertically in 7/16" [11.1mm] increments

For Brackets Facing Out

Use the width of the drawer plus 2-1/32" [51.6mm] for bracket screw hole centers. See Figure 2.

For Brackets Facing In

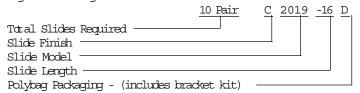
Use the width of the drawer minus 1/8" [3.2mm] for bracket screw hole centers. See Figure 2.

NOTE: Tighten bracket screws on one side, then open and close (cycle) drawer a few times to be certain the slides have self-adjusted to a parallel position and are moving freely. Tighten bracket screws on other side.

Adjust height of drawer and install remaining screws in moving member.

Slide Ordering Instructions

Complete your slide order for Accuride Model 2019 by specifying the following:



Packaging

Distributor (D) Pack: All lengths are packaged 10 pair per box. Polybag contains 1 pair of slides and 1 mounting bracket kit. Zinc finish slides include zinc finish brackets. Black finish slides include black finish brackets

Bulk Pack: Lengths 12" to 20" are packaged 15 pair per box. Lengths 22" - 28" are packaged 10 pair per box. Slides and mounting bracket kits are ordered and packaged separately. Order 1 kit per pair of slides ordered.

Mounting Bracket Kit

For slides ordered in bulk, mounting bracket kits are ordered separate. Bracket kits are available in zinc and black finish. Order one kit for each pair of slides.

For zinc finish brackets order kit number 4180-0255-XE. For black finish brackets order kit number 4180-0257-XE. Each kit contains 4 brackets, bracket mounting screws, and slide mounting screws.

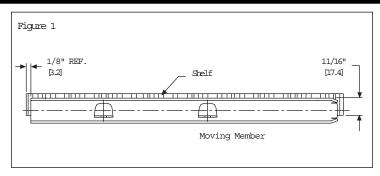
Specifications

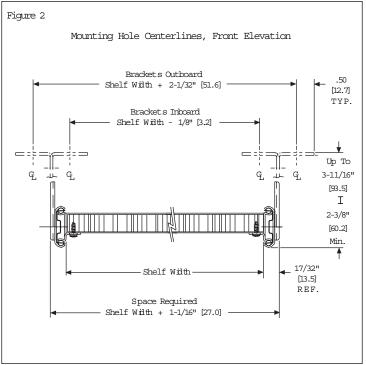
Slide members: Cold rolled steel Ball retainers: Cold rolled steel Ball bearings: Carburized steel

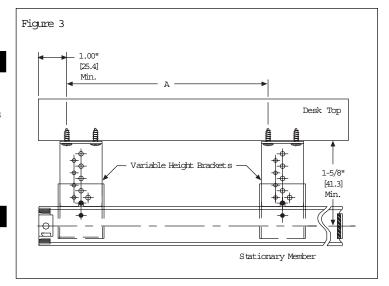
Note: Specifications, materials, prices, terms, and delivery are

subject to change without notice.

Copyright © 2002 Accuride International Inc. Printed in U.S.A. 3700-1077(9437)-MK523-R1-1102







-Accuride

ACCURIDE INTERNATIONAL INC.

12311 Shoemaker Avenue Santa Fe Springs, CA 90670

TEL (562) 903-0200 FAX (562) 903-0208 www.accuride.com

Manufacturing, Engineering, and Sales

United States • Germany • Japan • Mexico • United Kingdom

 $\hbox{ Copyright $^{\circledcirc}$ 2002 Accuride International Inc. Printed in U.S.A. $3700-9437 (1077)$ -MK048-R1-1102 $$ $$$